

Connection blocks type A, B, and C

The HAWE connection blocks provide the "ready for connection" feature for compact hydraulic power packs type FP, HC, MP, and HK. Compact control systems can be created by directly mounting valve banks onto type A connection blocks (see also "Turn-key solutions from our modular system").

Nomenclature:	Connection blocks to the completion of hydraulic power packs	
Design:	Add-on valve enabling pipe connection or direct mounting of valve banks	
p _{max} :	700 bar	
Q _{max} :	approx. 20 lpm	



Basic types

additional elements for direct pipe connection



С

Additional versions

- Intermediate blocks for dual stage pumps
- Connection block for direct mounting of directional spool valves type SKC and SWC
- Connection blocks for dual stage pumps with intermittent operation
- Adaptor blocks type C 15(16) enabling direct piping for other connection blocks type A or B (type C 15(16) features the hole pattern of the pump pedestal at one side)
- Spacer plate type U.. for single and dual circuit pumps

Order examples

HK 44/1 - H 2,08 -AS 3 F2/400 - G24

Connection block type A with idle circulation valve (coding S, open in idle position), tool adjustable pressure limiting valve (coding 3, 400 bar) and return flow filter (coding F2), solenoid voltage 24V DC

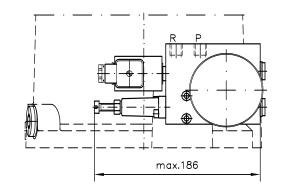
FP 12 / H 0,27 - C 5

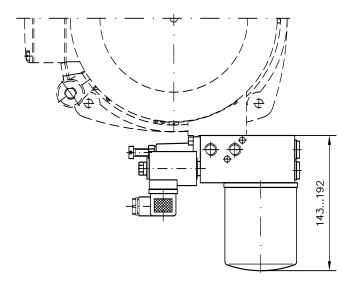
Connection block type C, tapped ports G 1/4 (coding 5)

Dimensions

Type AS ..

(see order example)





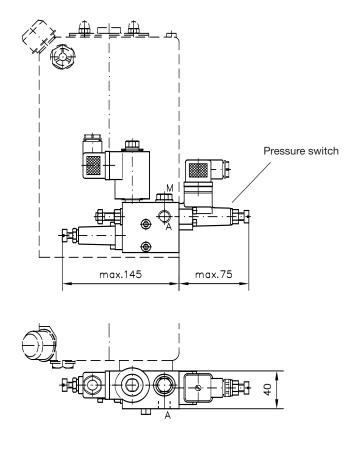
- Connection block type B..DW featuring a pressure actuated valve enabling automatic clamping and releasing
- Direct connection of valve banks type VB, BWH(N), BVZP, and SWR(P) on to connection blocks type A (see also "Additional information")
- Connection blocks type A utilizing a pressure limiting valve with unit approval with/without return filter

HC 34/1,5 - B 31/450 - EM 11V - 13/3 - G24

Connection block type B with tool adjustable pressure limiting valve (coding 3, 450 bar), drain valve type EM 11V, check valve in port P and throttle (coding 13) as well as pressure switch type DG 33 (coding 3), solenoid voltage 24V DC

Type B..

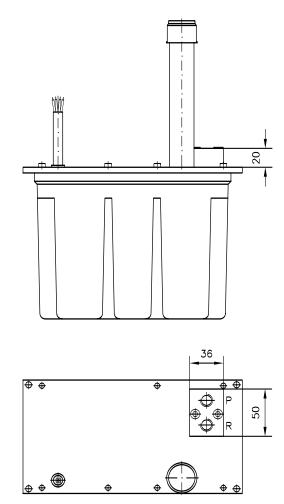
(see order example)



All dimensions in mm, subject to change without notice!

Туре С ..

(see order example)



Additional information

Connection blocks		Switch unit type CR		D 7150
type A etc.	D 6905 A/1	 Directional spool valves type SKC 		D 7230
type AX	D 6905 TÜV		type SWC	D 7450
type B	D 6905 B	Directly mountable valve banks		
type C	D 6905 C		type VB	D 7302
Compact hydraulic power packs			type BWH(N)	D 7470 B/1
type FP	D 7310		type BVZP	D 7785 B
type MP, MPN, MPW, MPNW	D 7200, D 7200 H, D 7207		type SWR(P), SWS	D 7450, D 7451, D 7951
type HC, HCW, HCG	D 7900, D 7900 G		type BA	D 7788
type HK, HKF	D 7600-2, -3, -4	 see also "Turn-key solutions from our modular system" 		
type HKL(W)	D 7600-3L			
 Two stage valve type NE 	D 7161	For section and page of the additionally listed devices,		
 Two stage connection block type NA 	D 6905 A/1	see type index		